# **bcrts**British Columbia Regional Tourism

Secretariat

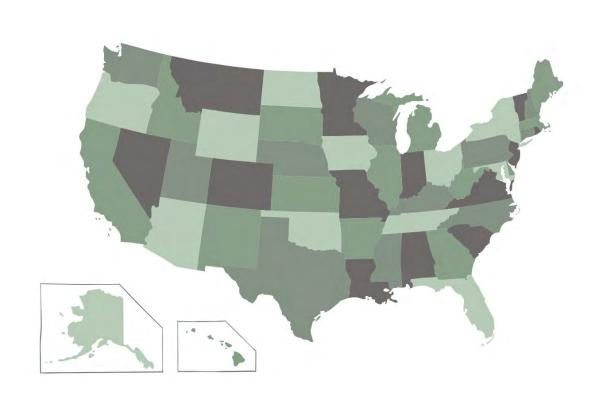
SYMPHONY TOURISM SERVICES USA, Washington & California

# **Quarterly Visitor Highlights | 2023**

Kootenay Rockies - November Update

**2023 DATA VINTAGE** 

- As the tourism industry navigates recovery from the COVID-19 global pandemic, the British Columbia Regional Tourism Secretariat (BCRTS) continues to provide baseline research to support the industry as it moves forward
- Baseline visitor analysis will help industry understand who is visiting our regions so they can plan strategically how and what visitors to attract
- Research commenced with the USA Market as the top priority
- This report focuses on visitor analysis to Kootenay Rockies



# Research Overview

2023 Visitor
Highlights

KOOTENAY
ROCKIES

- Environics Analytics is a Canadian based research firm providing information solutions for a variety of industries in both the Canadian and USA Markets
- Visitor View USA provides insights the tourism industry needs to understand, market and grow their business with American travellers
- Estimates are provided for the total number of visitors, the number of trips and the number of nights spent in each province or tourism region
- Visitor View is based on anonymized, consent-based mobile location data. Monthly, quarterly and annual estimate data is available starting with January 2020 to allow for analysis of historical trends
- Environics is certified <u>Privacy By Design</u>. These certifications provide certainty that privacy considerations are embedded into every aspect of products and services.



- **Visitor:** A visitor is defined as someone who travels 60+km from their point of origin
- **Trips:** Are defined as the count of domestic traveller trips which involved spending one or more nights over the time period as part of a continuous visit to the destination
- Nights Stayed: Is defined as the count of unique nights a domestic visitor was observed in the destination over the time period (between 6:00pm – 8:00am the following day)



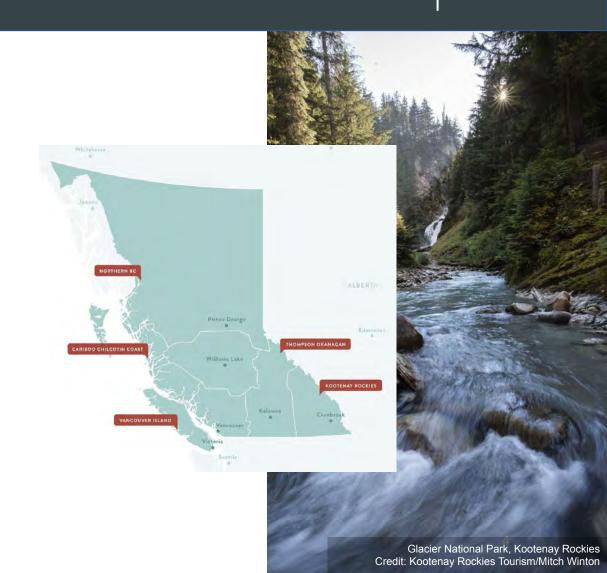


# Research Overview

2023 Visitor
Highlights

KOOTENAY
ROCKIES

- Visitor View can help you measure the effectiveness of your marketing strategies to Canadian Visitors, as well as understand the Canadian travel and tourism industry and the impact of the worldwide COVID-19 pandemic as it relates to Visitors, Number of Trips and Number of Overnight Stays.
- Using Visitor View, we can compare the number of visitors and their travel patterns in 2020, 2021, 2022 and 2023
- We can also compare different regions to assess the impact of the pandemic on Canadian travel patterns and the path to recovery
- Visitor View also allows us to identify the best regions and neighbourhoods in USA to prospect for new visitors and use the PRIZM Segmentation System to optimize experience development and marketing





### Q1 2020, 2021, 2022 & 2023: US Visitors by Quarter

### **Kootenay Rockies**

Q1 = January | February | March Note: All counts have been rounded to the nearest 100

#### Overview

During Q1 2020 Kootenay Rockies saw an average of **31,000** US Visitors. During Q1 2021 Kootenay Rockies saw **800** US Visitors, in Q1 2022, **12,530** US Visitors and in Q1 2023, **12,510** US Visitors.

- <u>Decrease</u> of 60% 2023 compared to 2020
- <u>Increase</u> of **1535**% 2023 compared to 2021
- <u>Decrease</u> of **0.1%** 2023 compared to 2022

**Note:** A Visitor is defined as someone who travels 60+ km from their point of origin, counts may include Kootenay Rockies resident visitors depending on point of origin and point of destination

State	2020 Visitor %
Washington	28%
California	15%
Idaho	10%
Montana	9%
Colorado	5%
Texas	4%
Oregon	3%
New York	3%
Massachusetts	2%
Utah	2%

State	2021 Visitor %
Washington	19%
Idaho	11%
Montana	7%
California	6%
Oregon	5%
Utah	5%
North Dakota	4%
Nevada	4%
Texas	4%
lowa	4%

State	2022 Visitor %
Washington	21%
California	12%
Colorado	9%
Oregon	6%
Montana	5%
Utah	5%
Massachusetts	5%
Idaho	4%
Wyoming	4%
Florida	2%

State	2023 Visitor %
Washington	20%
Colorado	13%
Idaho	12%
California	10%
Massachusetts	6%
Arizona	6%
Montana	5%
Texas	5%
New York	4%
Maryland	4%

# Q2 2020, 2021, 2022 & 2023: US Visitors by Quarter

### **Kootenay Rockies**

Q2 = April | May | June
Note: All counts have been rounded to the nearest 100

#### Overview

During Q2 2020 Kootenay Rockies saw an average of **900** US Visitors. During Q2 2021 Kootenay Rockies saw **1,300** US Visitors, in Q2 2022, **12,200** US Visitors and in Q2 2023, **10,700** US Visitors.

- Increase of 1046% 2023 compared to 2020
- <u>Increase</u> of **739%** 2023 compared to 2021
- <u>Decrease</u> of 12% 2023 compared to 2022

**Note:** A Visitor is defined as someone who travels 60+ km from their point of origin, counts may include Kootenay Rockies resident visitors depending on point of origin and point of destination

State	2020 Visitor %
Washington	18%
Idaho	15%
Montana	13%
Alaska	9%
California	7%
Utah	4%
Oregon	4%
Texas	4%
Wyoming	2%
Nevada	2%

State	2021 Visitor %
California	15%
Washington	13%
Idaho	10%
Montana	9%
Oregon	6%
Wisconsin	4%
Texas	4%
Ohio	4%
North Dakota	3%
Nevada	3%

State	2022 Visitor %
California	20%
Washington	20%
Arizona	15%
Montana	7%
Oregon	6%
Florida	4%
Texas	3%
Idaho	3%
Nevada	3%
Georgia	2%

State	2023 Visitor %
Washington	16%
Idaho	13%
California	10%
Illinois	10%
Montana	8%
Maine	6%
Michigan	5%
Oklahoma	5%
Florida	4%
Vermont	3%

# Q3 2020, 2021, 2022 & 2023: US Visitors by Quarter

### **Kootenay Rockies**

Q3 = July | August | September
Note: All counts have been rounded to the nearest 100

#### Overview

During Q3 2020 Kootenay Rockies saw an average of 1,200 US Visitors. During Q3 2021 Kootenay Rockies saw 7,500 US Visitors, in Q3 2022, 25,300 US Visitors and in Q3 2023, 25,200 US Visitors.

- <u>Increase</u> of **3934**% 2023 compared to 2020
- Increase of 369% 2023 compared to 2021
- Increase of 65% 2023 compared to 2022

**Note:** A Visitor is defined as someone who travels 60+ km from their point of origin, counts may include Kootenay Rockies resident visitors depending on point of origin and point of destination

State	2020 Visitor %
Washington	21%
California	20%
Montana	8%
Idaho	7%
Oregon	7%
New York	5%
Texas	4%
Utah	3%
Tennessee	3%
Alaska	3%

State	2021 Visitor %
Washington	16%
California	11%
Arizona	10%
Idaho	8%
Montana	7%
Minnesota	6%
Colorado	6%
Texas	4%
Oregon	4%
Nevada	4%

State	2022 Visitor %
California	19%
Washington	18%
Arizona	9%
Colorado	6%
Texas	5%
Oregon	4%
Idaho	4%
Utah	4%
New York	3%
Florida	3%

State	2023 Visitor %
Texas	33%
Florida	21%
Washington	13%
Indiana	5%
Ohio	4%
California	3%
Pennsylvania	3%
Wisconsin	3%
Idaho	2%
South Carolina	2%

# **US Visitation**

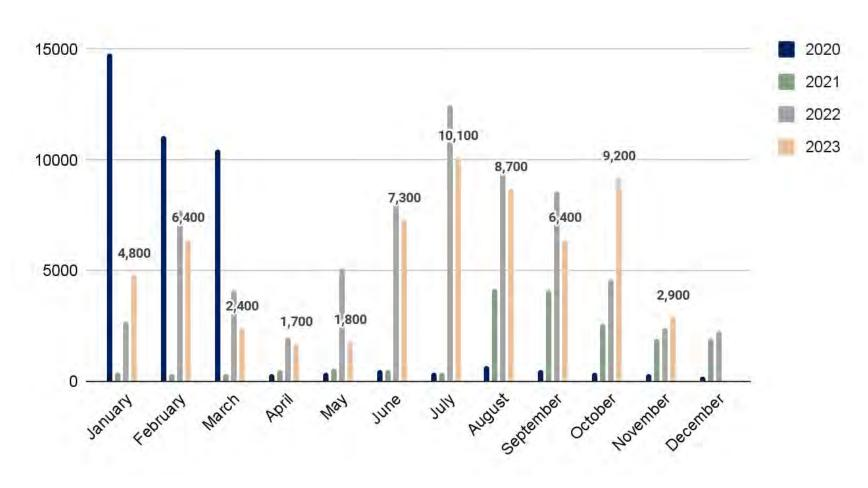
**US Visitors Travelling to Kootenay Rockies by Month** 

2023 Visitor
Highlights

KOOTENAY
ROCKIES

- September 2023 saw a
  -25% decrease
  compared to 2022
- October 2023 saw a
   98% increase compared to 2022
- November 2023 saw a
   19% increase compared to 2022





# **US Visitation**

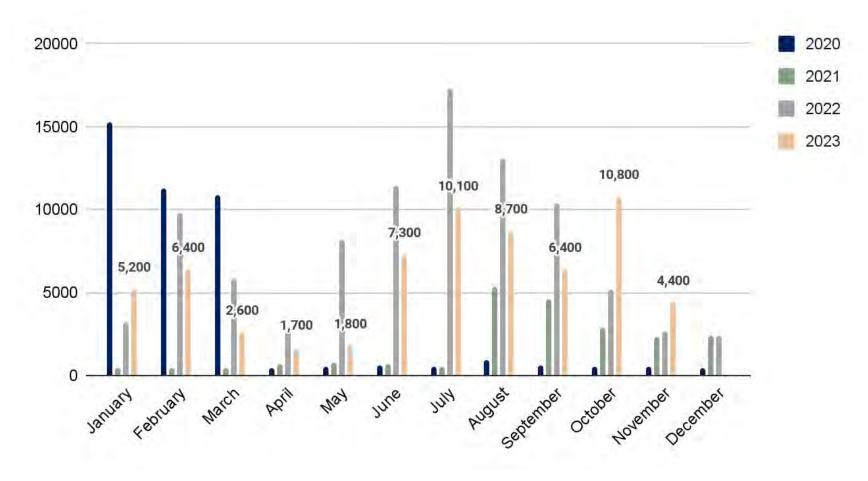
**US Trips To Kootenay Rockies By Month** 

2023 Visitor
Highlights

KOOTENAY
ROCKIES

- September 2023 saw a
  -38% decrease
  compared to 2022
- October 2023 saw a
   107% increase
   compared to 2022
- November 2023 saw a69% increase compared to 2022





# **US Visitation**

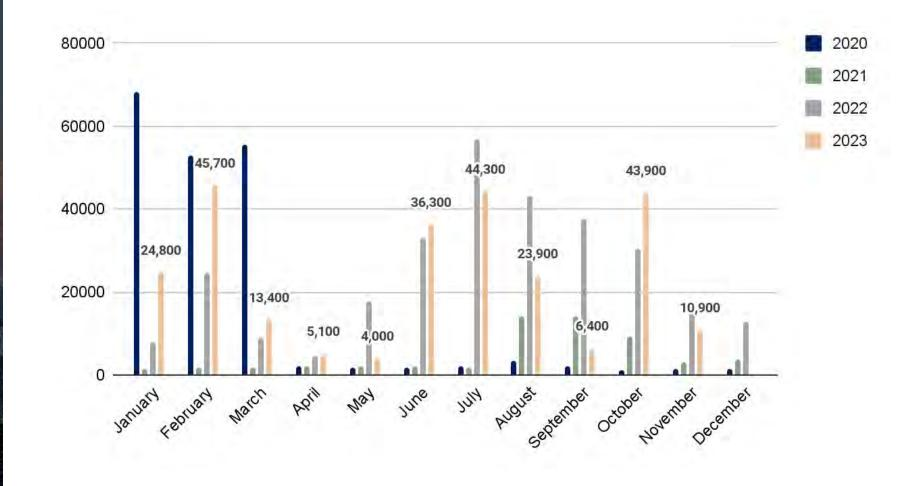
**US Overnight Stays In Kootenay Rockies By Month** 

2023 Visitor
Highlights

KOOTENAY
ROCKIES

- September 2023 saw a
  -83% decrease
  compared to 2022
- October 2023 saw a
   44% increase compared to 2022
- November 2023 saw a
   -31% increase compared to 2022







# **State Visitation**

### **Top 3 States Travelling To Kootenay Rockies By Month**

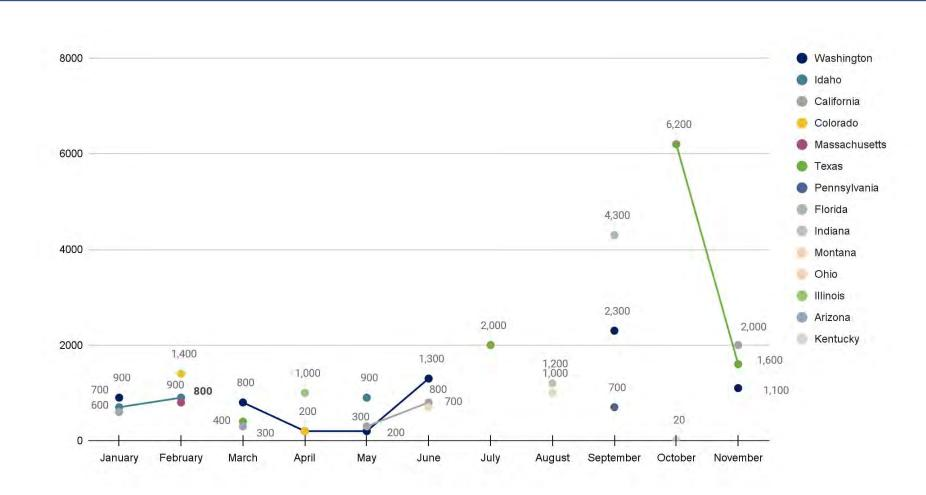


bcrts

### Appearing in the top 3 visiting states across 2023 was:

- Washington
- Idaho
- California
- Colorado
- Massachusetts
- Texas
- Arizona
- Illinois
- Montana
- Ohio
- Indiana
- Florida
- Pennsylvania
- Kentucky





### **January 2023 USA State Visitation**

### **Kootenay Rockies**

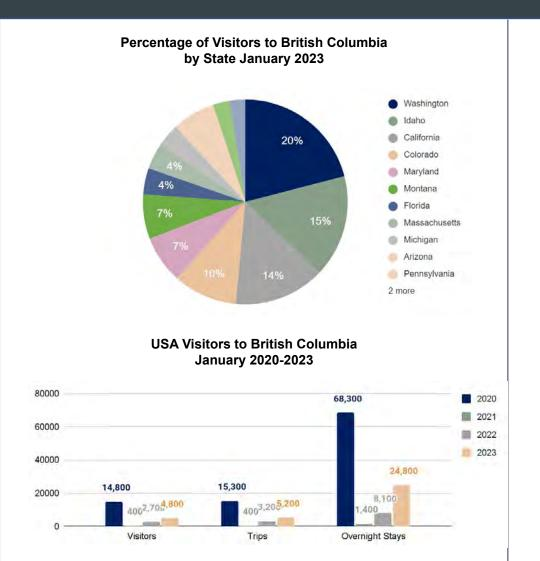


#### **Overview**

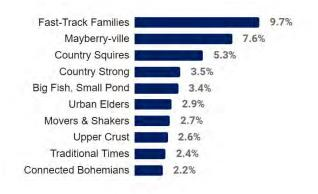
The number of visitors to Kootenay Rockies from the United States in January 2023 was an estimated **4,800** visitors; an increase of **76%** when comparing January 2023 to January 2022.

Note: A Visitor is defined as someone who travels 60+ km from their loint of origin. Trips may be counted more than once due to repeat initiation.

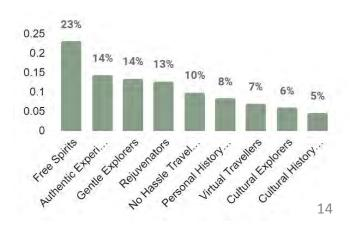
Note: All counts have been rounded to the nearest 100



#### January 2023 USA Visitors by PRIZM Segment



#### January 2023 USA Visitors by EQ Type



<sup>\*</sup>All Percentages relate to an increase or decrease in Canadian Visits when comparing January in previous years to January 2022.

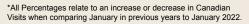
### **February 2023 USA State Visitation**

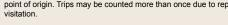
### **Kootenay Rockies**



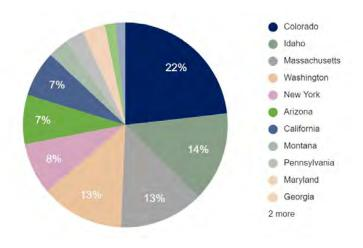
#### **Overview**

The number of visitors to Kootenay Rockies from the United States in February 2023 was an estimated 6,400 visitors; a decrease of -17% when comparing February 2023 to February 2022.





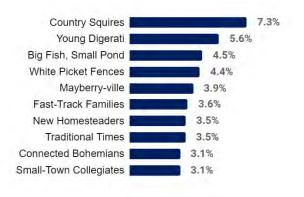
#### Percentage of Visitors to British Columbia by State February 2023



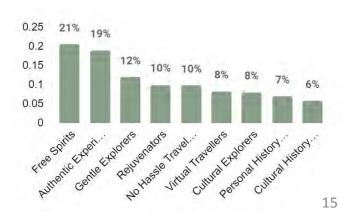
#### **USA Visitors to British Columbia** February 2020-2023



#### February 2023 USA Visitors by PRIZM Segment



#### February 2023 USA Visitors by EQ Type



### March 2023 USA State Visitation

### **Kootenay Rockies**

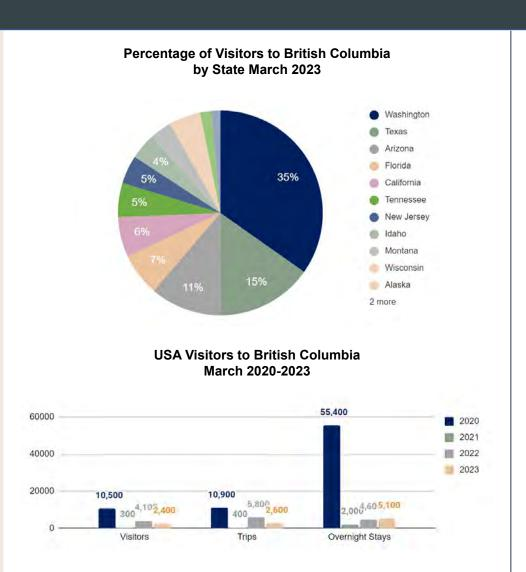


#### **Overview**

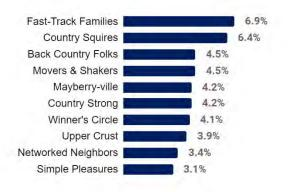
The number of visitors to Kootenay Rockies from the United States in March 2023 was an estimated **2,400** visitors; a decrease of **-42%** when comparing March 2023 to March 2022.

Note: A Visitor is defined as someone who travels 60+ km from their soint of origin. Trips may be counted more than once due to repeat distriction.

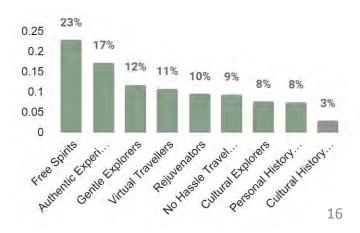
Note: All counts have been rounded to the nearest 100



#### March 2023 USA Visitors by PRIZM Segment



#### March 2023 USA Visitors by EQ Type



<sup>\*</sup>All Percentages relate to an increase or decrease in Canadian Visits when comparing January in previous years to January 2022.

### **April 2023 USA State Visitation**

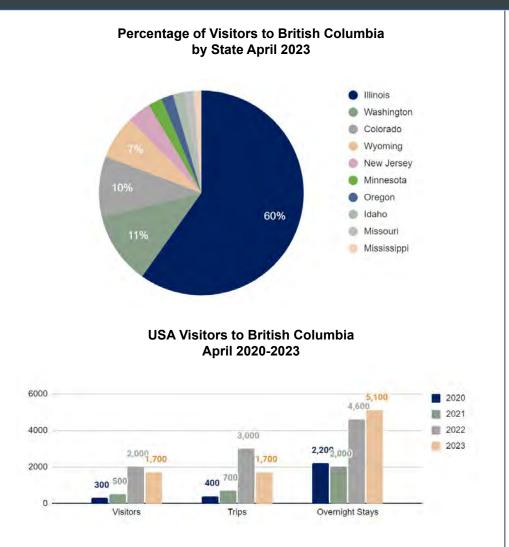
### **Kootenay Rockies**

# 2023 Visitor Highlights KOOTENAY ROCKIES bcrts

#### **Overview**

The number of visitors to Kootenay Rockies from the United States in April 2023 was an estimated **1,700** visitors; a decrease of **-18%** when comparing April 2023 to April 2022.

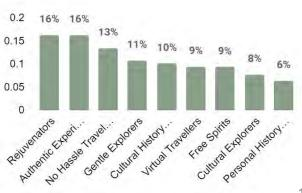
lote: A Visitor is defined as someone who travels 60+ km from their oint of origin. Trips may be counted more than once due to repeat isitation.



#### April 2023 USA Visitors by PRIZM Segment



#### April 2023 USA Visitors by EQ Type



<sup>\*</sup>All Percentages relate to an increase or decrease in Canadian Visits when comparing January in previous years to January 2022.

### May 2023 USA State Visitation

### **Kootenay Rockies**

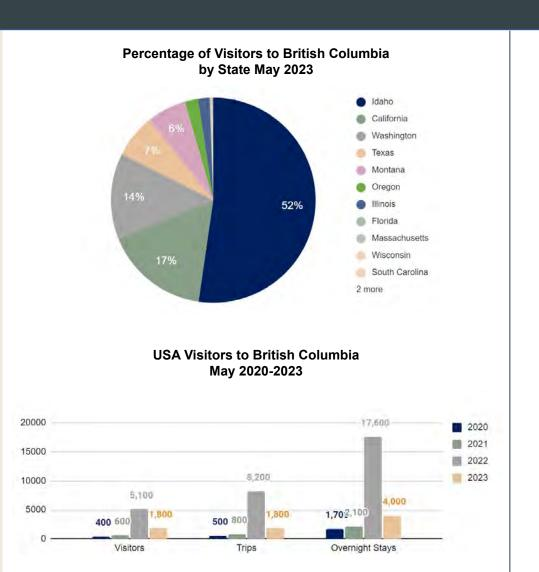


#### **Overview**

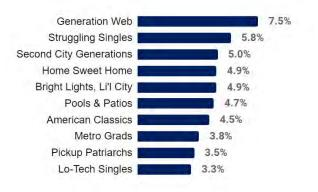
The number of visitors to Kootenay Rockies from the United States in May 2023 was an estimated **1,800** visitors; a decrease of **-65%** when comparing May 2023 to May 2022.

Note: A Visitor is defined as someone who travels 60+ km from their point of origin. Trips may be counted more than once due to repeat instation.

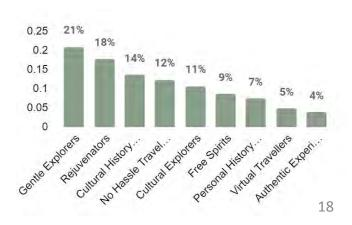
Note: All counts have been rounded to the nearest 100



#### May 2023 USA Visitors by PRIZM Segment



#### May 2023 USA Visitors by EQ Type



<sup>\*</sup>All Percentages relate to an increase or decrease in Canadian Visits when comparing January in previous years to January 2022.

### **June 2023 USA State Visitation**

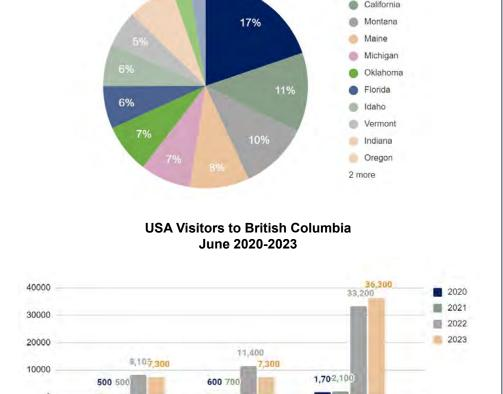
### **Kootenay Rockies**



#### **Overview**

The number of visitors to Kootenay Rockies from the United States in June 2023 was an estimated **7,300** visitors; a decrease of **-9%** when comparing June 2023 to June 2022.

Note: A Visitor is defined as someone who travels 60+ km from their soint of origin. Trips may be counted more than once due to repeat distation



Trips

Overnight Stays

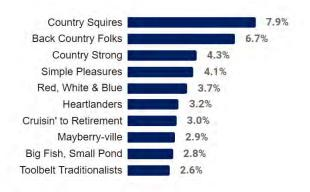
Visitors

Percentage of Visitors to British Columbia

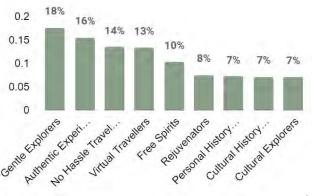
by State June 2023

Washington

#### June 2023 USA Visitors by PRIZM Segment



#### June 2023 USA Visitors by EQ Type



<sup>\*</sup>All Percentages relate to an increase or decrease in Canadian Visits when comparing January in previous years to January 2022.

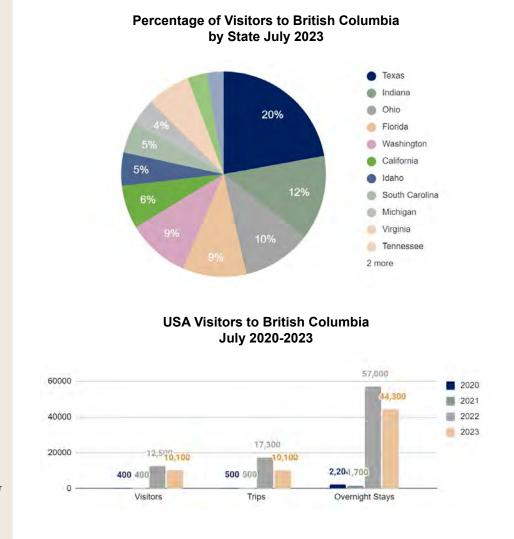
## **July 2023 USA State Visitation**

### **Kootenay Rockies**

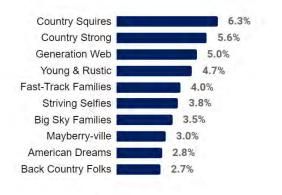


#### **Overview**

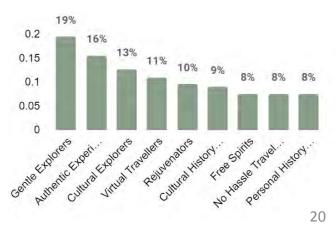
The number of visitors to Kootenay Rockies from the United States in July 2023 was an estimated 10,100 visitors; a decrease of -19% when comparing July 2023 to July 2022.



#### July 2023 USA Visitors by PRIZM Segment



#### July 2023 USA Visitors by EQ Type



\*All Percentages relate to an increase or decrease in Canadian Visits when comparing January in previous years to January 2022.

Note: A Visitor is defined as someone who travels 60+ km from the point of origin. Trips may be counted more than once due to repeat

Note: All counts have been rounded to the nearest 100

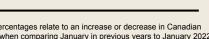
### **August 2023 USA State Visitation**

### **Kootenay Rockies**

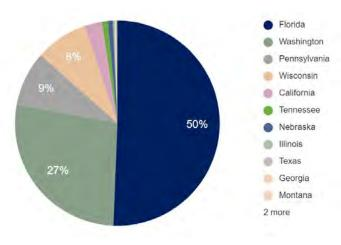


#### **Overview**

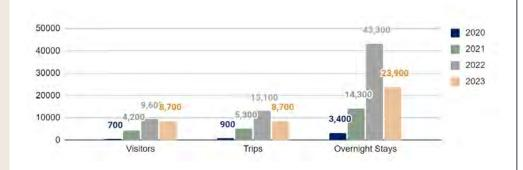
The number of visitors to Kootenay Rockies from the United States in August 2023 was an estimated 8,700 visitors; a decrease of -9% when comparing August 2023 to August 2022



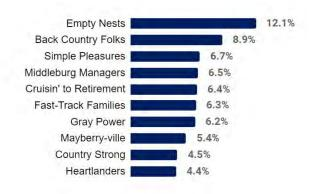
#### Percentage of Visitors to British Columbia by State August 2023



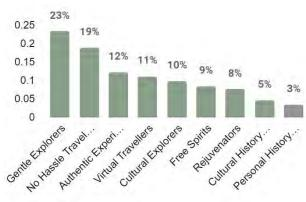
#### **USA Visitors to British Columbia** August 2020-2023



#### **August 2023 USA Visitors by PRIZM Segment**



#### **August 2023 USA Visitors by EQ Type**



<sup>\*</sup>All Percentages relate to an increase or decrease in Canadian Visits when comparing January in previous years to January 2022.

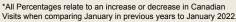
### September 2023 USA State Visitation

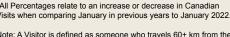
### **Kootenay Rockies**

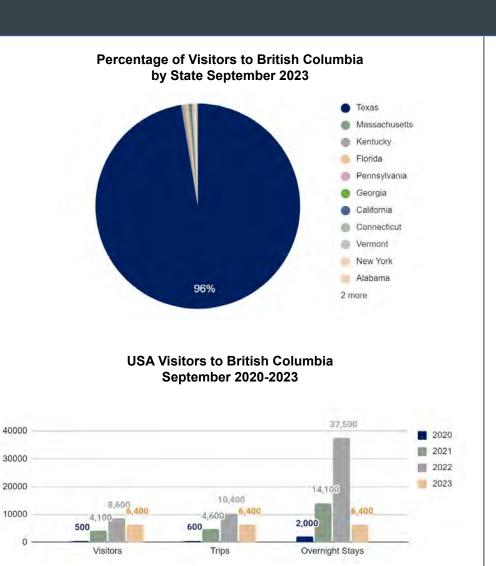


#### **Overview**

The number of visitors to Kootenay Rockies from the United States in September 2023 was an estimated **6,400** visitors; a decrease of -25% when comparing September 2023 to



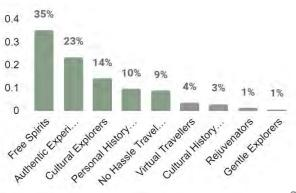




#### September 2023 USA Visitors by PRIZM Segment



#### September 2023 USA Visitors by EQ Type



September 2022.

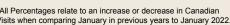
### October 2023 USA State Visitation

### **Kootenay Rockies**

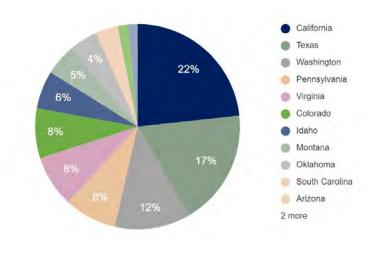


#### **Overview**

The number of visitors to Kootenay Rockies from the United States in October 2023 was an estimated 9,200 visitors; an increase of 98% when comparing October 2023 to October 2022



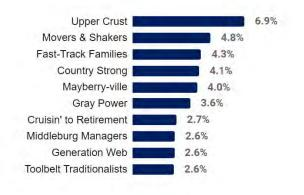
#### Percentage of Visitors to British Columbia by State October 2023



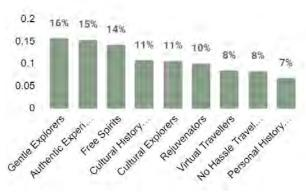
#### **USA Visitors to British Columbia** October 2020-2023



#### October 2023 USA Visitors by PRIZM Segment



#### October 2023 USA Visitors by EQ Type



<sup>\*</sup>All Percentages relate to an increase or decrease in Canadian Visits when comparing January in previous years to January 2022.

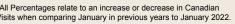
### **November 2023 USA State Visitation**

### **Kootenay Rockies**

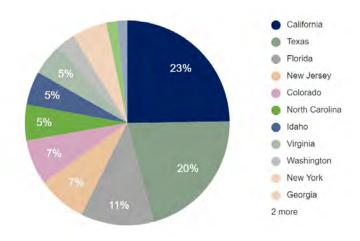
# 2023 Visitor **Highlights** bcrts

#### **Overview**

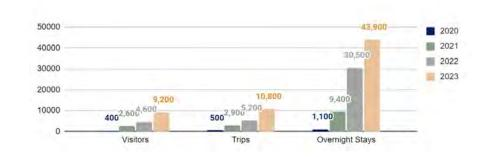
The number of visitors to Kootenay Rockies from the United States in November 2023 was an estimated 2,900 visitors; an increase of 19% when comparing November 2023 to November 2022.



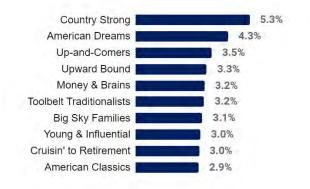
#### Percentage of Visitors to British Columbia by State November 2023



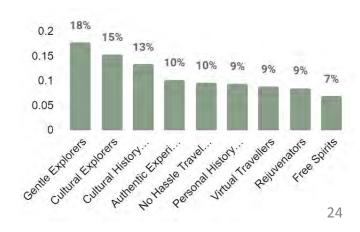
#### **USA Visitors to British Columbia** November 2020-2023



#### **November 2023 USA Visitors by PRIZM Segment**



#### November 2023 USA Visitors by EQ Type



<sup>\*</sup>All Percentages relate to an increase or decrease in Canadian Visits when comparing January in previous years to January 2022.

### **CONTACT US**



**Robb MacDonald** 

Managing Director, Symphony Tourism Services

**Email:** rmacdonald@TOTABC.com

**Phone:** (778) 721-5448

symphonytourismservices.com

