

# Instagram Profiles for **Powder Highway**

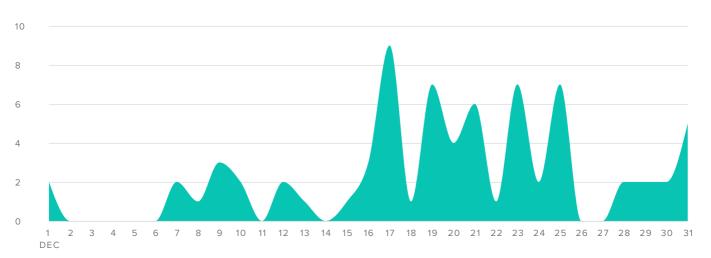
Dec 01, 2017 - Dec 31, 2017

## **Instagram Activity Overview**



# **Instagram Audience Growth**

AUDIENCE GROWTH, BY DAY



### FOLLOWERS GAINED

Follower Metrics	Totals
Total Followers	2,610
Followers Gained	63
People that you Followed	9

Total followers increased by

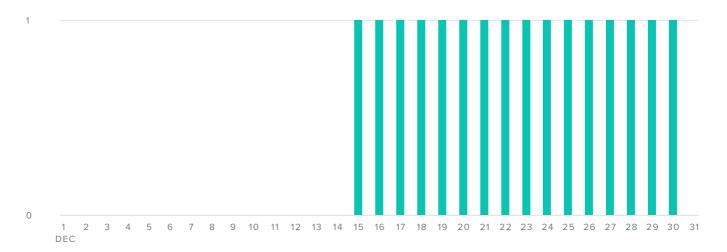
-2.5%

since previous date range



## **Instagram Publishing Behavior**

#### MEDIA PER DAY



## MEDIA SENT

Publishing Metrics	Totals
Photos	15
Videos	1
Other	0
Total Media	16

The number of media you sent increased by

-100%

since previous date range

# **Instagram Top Posts**



@powderhighway
277 Engagements



@powderhighway
227 Engagements



@powderhighway
213 Engagements



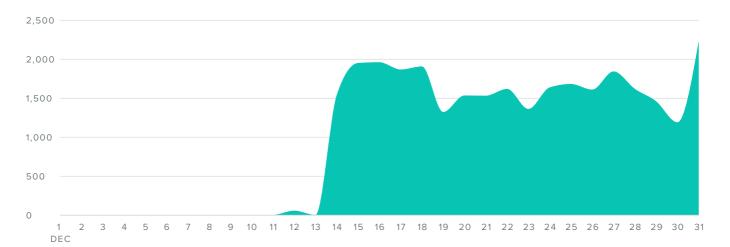
# Instagram Outbound Hashtag Performance

MOST USED HASHTAGS		MOST ENGAGED HASHTAGS			
#beautifulbc	16	#wildernessculture	1,434		
#exploringbc	16	#explorebc	1,398		
#awesomeearth	16	#instagood	1,385		
#mountainlife	16	#beautifulbc	1,341		
#roamtheplanet	16	#destinationearth	1,284		
#britishcolumbia	16	#neverstopexploring	1,277		
#kootenayculture	16	#ilovebc	1,256		
#mountainculture	16	#mountains	1,081		
#destinationearth	16	#canada	1,055		
#wildernessculture	16	#powderhighway	1,005		



## **Instagram Impressions**

#### IMPRESSIONS, BY DAY



#### IMPRESSIONS

Impressions Metrics	Totals
Total Impressions	29.9k
Average Impressions per Day	963.29
Average Daily Reach per Profile	638.19

Total Impressions increased by

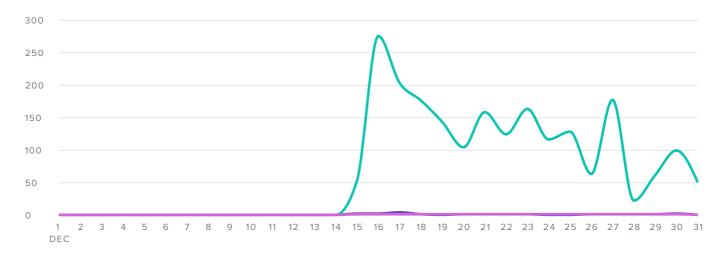
-100%

since previous date range



## **Instagram Engagement**

#### AUDIENCE ENGAGEMENT, BY DAY



COMMENTS

MEDIA SENT

Engagement Metrics Totals

Likes Received 2,115

Comments Received 19

Total Engagements 2,134

LIKES RECEIVED

The number of engagements increased by

-100%

since previous date range

Engagements per Follower	0.82
Engagements per Media	133.38

The number of engagements per media increased by

-100%

since previous date range



# **Instagram Audience Demographics**



## **DATA UNAVAILABLE**

We are unable to retrieve all of your data at this time.

Learn More

# Instagram Stats by Profile

Instagram Profile		Total Followers	Follower Increase	Followers Gained	Media Sent	Comments Sent	Impressions	Total Engagements	Engagements per Media	Engagements per Follower
The sales	Powder Highway (Business)	2,610	2.5%	63	16	18	29.9k	2,134	133.38	0.82