

Apr 01, 2018 - Apr 30, 2018

Determine the impact of Instagram content by analyzing your activity

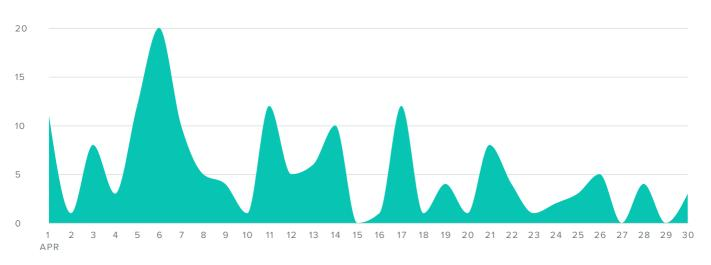
## Instagram Activity Overview



# Instagram Audience Growth

AUDIENCE GROWTH, BY DAY

People that you Followed



106

	FOLLOWERS GAINED			
Follower Metrics	Totals			
Total Followers	4,038			
Followers Gained	155			

Total followers increased by

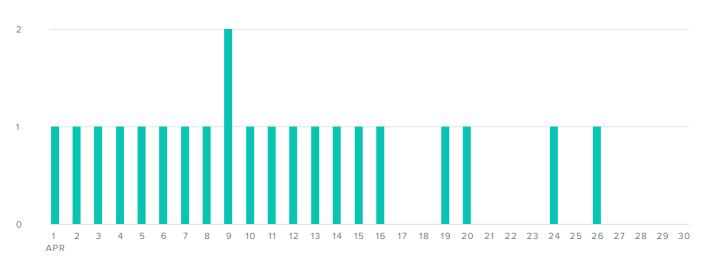


since previous month

## Instagram Publishing Behavior

MEDIA PER DAY

**Publishing Metrics** 



MEDIA SENT


# Totals

Photos	20
Videos	1
Other	0
Total Media	21

The number of media you sent decreased by



# **Instagram Top Posts**



@powderhighway 294 Engagements



@powderhighway 263 Engagements



@powderhighway 265 Engagements

MOST USED HASHTAGS

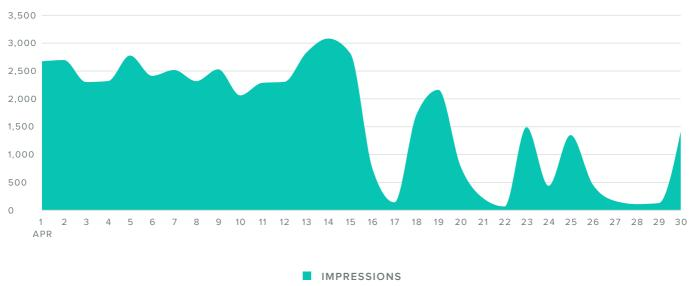
# Instagram Outbound Hashtag Performance

#explorebc		#kootrocks	3,388
#kootrocks		#explorebc	3,138
#powderhighway		#powderhighway	2,793
#therealstoke	6	#skiing	
#skiing	5	#awesomeearth	
#ilovebc	5	#therealstoke	895
#instagood	5	#revelstoked	
#kootenays	5	#mountainlife	765
#beautifulbc	5	#mountainculture	752
#awesomeearth	5	#instagood	626

MOST ENGAGED HASHTAGS

### **Instagram Impressions**

IMPRESSIONS, BY DAY



Impressions Metrics	Totals
Total Impressions	49.1k
Average Impressions per Day	1,638
Average Daily Reach per Profile	1,097

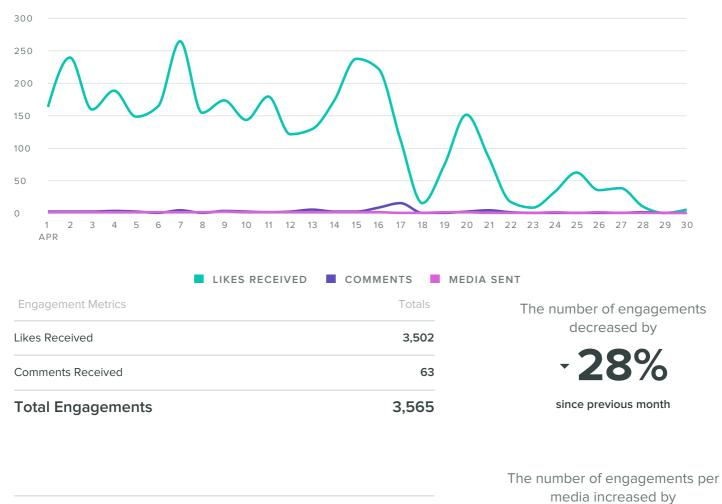
Total Impressions decreased by



since previous month

#### Instagram Engagement

AUDIENCE ENGAGEMENT, BY DAY

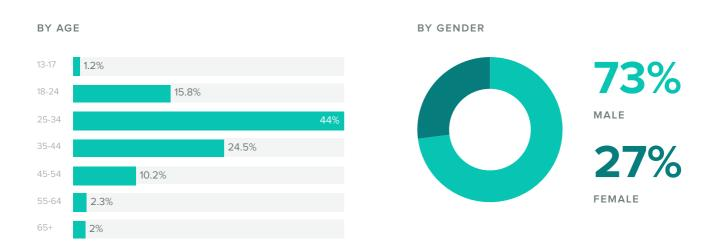


Engagements per Follower	0.88
Engagements per Media	169.76

- 2.8%

since previous month

#### Instagram Audience Demographics



Men between the ages of 25-34 appear to be the leading force among your fans.

**Top Countries** 

🛃 Canada

United States

United Kingdom

Australia

Germany

_			 -				
	$\cap$	n		т			C
	U	P	$\sim$	ι	I	C	-

2,262	Calgary, Alberta	318
996	Vancouver, British Columbia	170
131	Nelson, British Columbia	118
78	Revelstoke, British Columbia	109
43	Edmonton, Alberta	106

### Instagram Stats by Profile

Instagram Profile		Total Followers	Follower Increase	Followers Gained	Media Sent	Comments Sent	Impressions	Total Engagements	Engagements per Media	Engagements per Follower
	Powder Highway (Business)	4,038	4%	155	21	8	49.1k	3,565	169.76	0.88