

May 01, 2016 - May 31, 2016

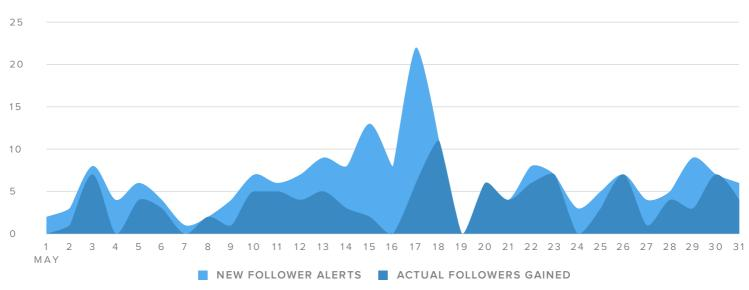
The Twitter Profiles Report gives you insight on all social activity across your Twitter accounts using a blend of Twitter's metrics and proprietary metrics of our own.

#### **Twitter Activity Overview**



**Audience Growth** 

AUDIENCE GROWTH, BY DAY



FOLLOWER METRICS	TOTALS
Total Followers	4,437
New Follower alerts	189
Actual Followers gained	105
People that you followed	97

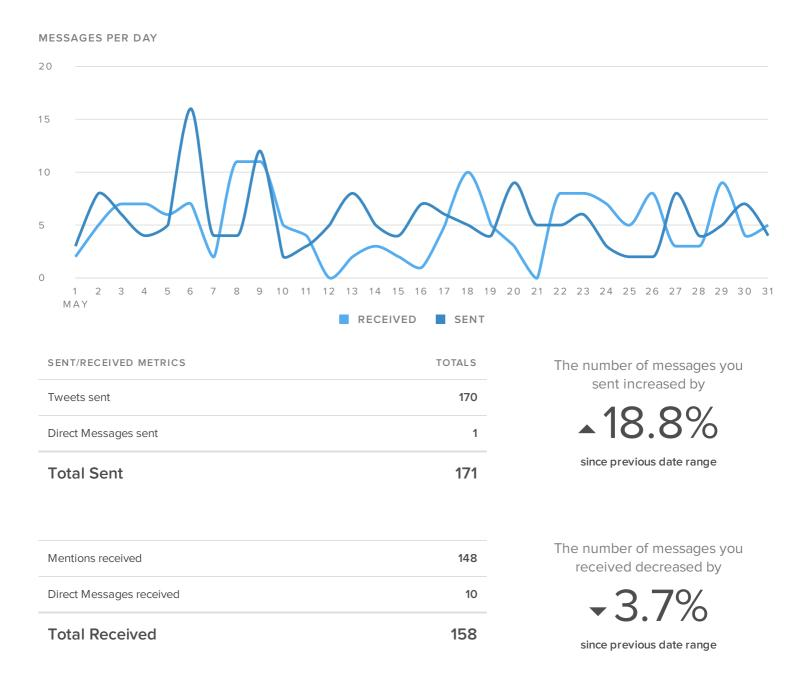
Total followers increased by

**▲**2.4%

since previous date range

**sprout** social

#### Posts & Conversations

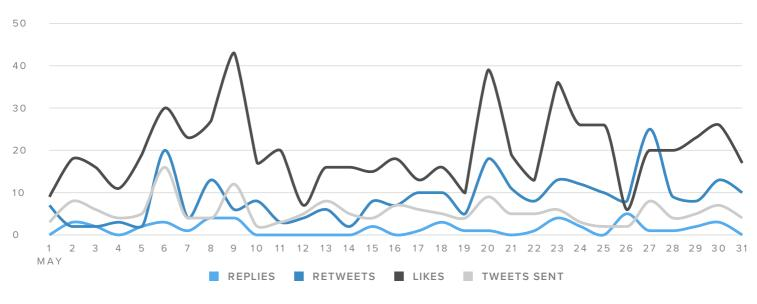


## Your Content & Engagement Habits

YOUR TWEETING BEHAVIOR SENT MESSAGE CONTENT 63% CONVERSATION PLAIN TEXT 37% 84 UPDATES PAGE LINKS 6% TWEETS SENT 85 NEW CONTACTS 94% PHOTO LINKS EXISTING CONTACTS

## Audience Engagement

ENGAGEMENT COUNT



ENGAGEMENT METRICS	TOTALS
Replies	46
Retweets	267
Retweets with Comments	15
Likes	615

The number of engager	nents					
increased by						

**~**29.1%

since previous date range

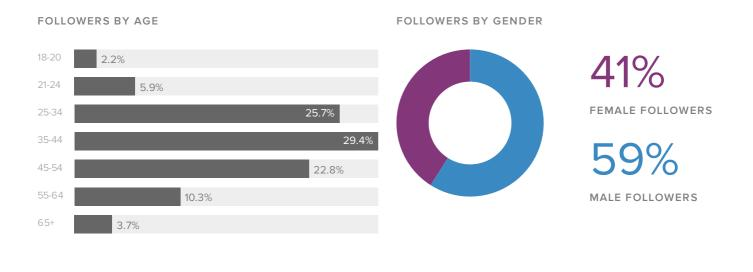
The number of impressions per Tweet increased by

**~**7.3%

since previous date range

Engagements per Follower	0.7
Impressions per Follower	39.0
Engagements per Tweet	18.1
Impressions per Tweet	1,019.2
Engagements per Impression	1.8%

## **Audience Demographics**



Men between ages of 35-44 appear to be the leading force among your recent followers.

**sprout** social

# Twitter Stats by Profile

Twitter Profile	Total Followers	Follower Increase	Tweets Sent	Impressions	Impressions per Follower	Engagements	Engagements per Follower	Retweets	Clicks
#KANTROCKS @KootRocks	4,437	2.4%	170	173,259	39.05	3,078	0.69	267	574