

Apr 01, 2016 - Apr 30, 2016

The Twitter Profiles Report gives you insight on all social activity across your Twitter accounts using a blend of Twitter's metrics and proprietary metrics of our own.

Twitter Activity Overview





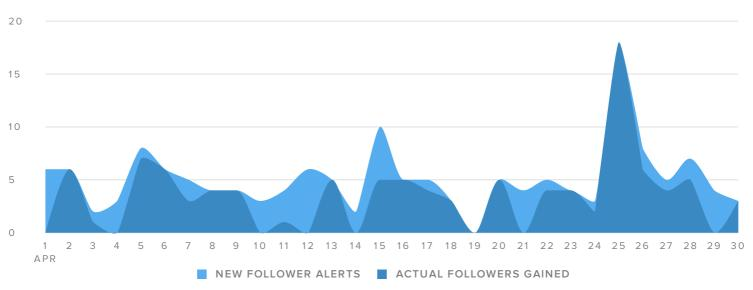
Z,JJZ TOTAL ENGAGEMENTS



478 LINK CLICKS

Audience Growth

AUDIENCE GROWTH, BY DAY



FOLLOWER METRICS	TOTALS
Total Followers	4,332
New Follower alerts	133
Actual Followers gained	93
People that you followed	38

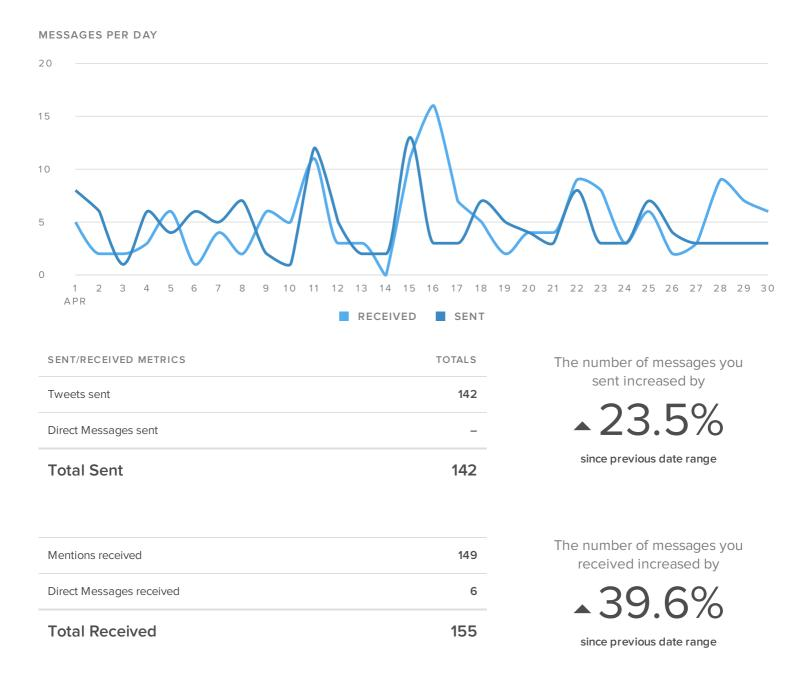
Total followers increased by

^2.2%

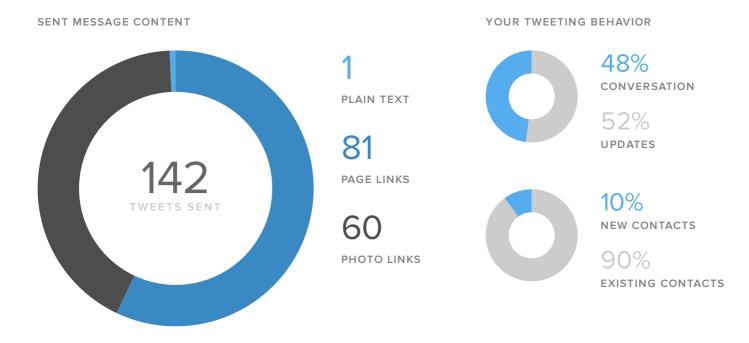
since previous date range

sprout social

Posts & Conversations

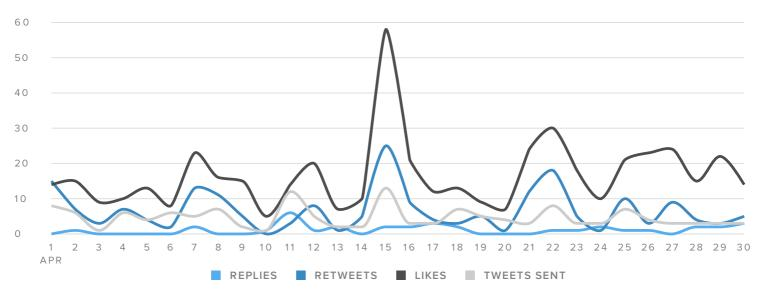


Your Content & Engagement Habits



Audience Engagement





ENGAGEMENT METRICS	TOTALS
Replies	35
Retweets	201
Retweets with Comments	31
Likes	500

Engagements per Follower	0.5
Impressions per Follower	31.2
Engagements per Tweet	16.4
Impressions per Tweet	952.1
Engagements per Impression	1.7%

The number of engagements increased by

▲65.4%

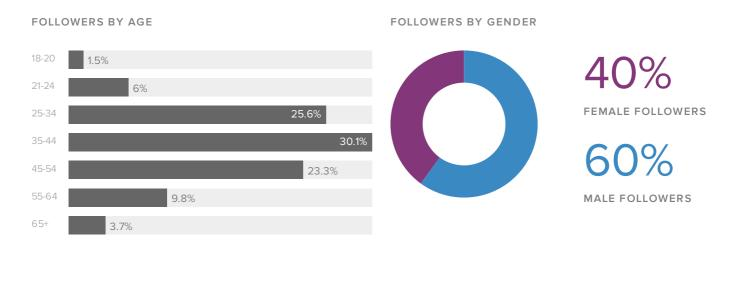
since previous date range

The number of impressions per Tweet increased by

38.8%

since previous date range

Audience Demographics



Men between ages of 35-44 appear to be the leading force among your recent followers.

sprout social

Twitter Stats by Profile

Twitter Profile	Total Followers	Follower Increase	Tweets Sent	Impressions	Impressions per Follower	Engagements	Engagements per Follower	Retweets	Clicks
*KKOTROCKS @KootRocks	4,332	2.2%	142	135,196	31.21	2,332	0.54	201	478