

Facebook Pages Report

for Kootenay Rockies-BC's Mountain Playground

Oct 01, 2016 - Oct 31, 2016

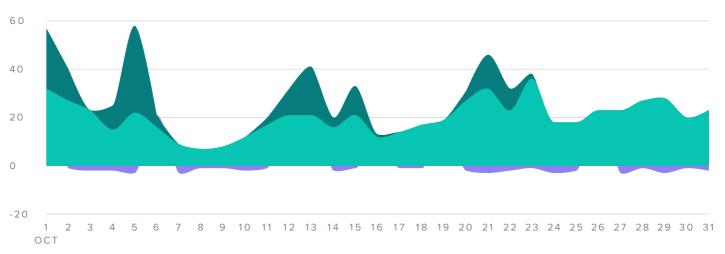
The Facebook Report gives you insight on all social activity across your Facebook accounts using a blend of Facebook Insights and proprietary metrics of our own.

Facebook Activity Overview



Audience Growth

LIKES BREAKDOWN, BY DAY



	ORGANIC LIKES	PAID LIKES	UNLIKES
AUDIENCE GROWTH METRICS		TOTALS	
Total Fans		12,334	
Paid Likes		169	
Organic Likes		627	
Unlikes		44	
Net Likes		752	

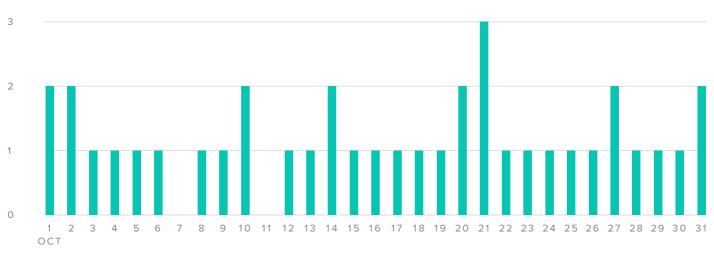
Total fans increased by



since previous month

Publishing Behavior

POSTS, BY DAY



POSTS SENT

PUBLISHING METRICS	TOTALS
Photos	30
Videos	3
Posts	5
Total Posts	38

The number of posts you sent decreased by



since previous month

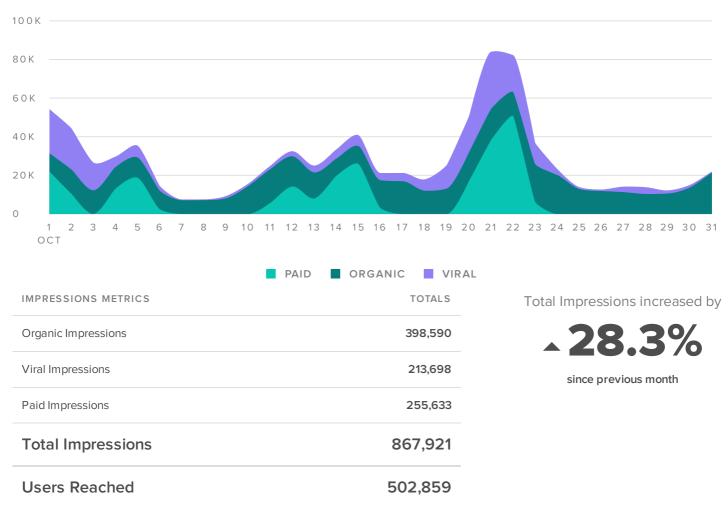
Top Posts, by Engagement

Post		Reactions	Comments	Engagement 🔻	Reach
#K00TROCKS	Kootenay Rockies-BC's Mountain Playground Exploring Mt. Assiniboine Provincial Park from this past summer! Spectacular capture by Richard Graham! Follow our other #Kootenay explorers here: http://bit.ly/2d7Nm2C Destination British Columbia	165	13	9.0%	2,745
	#exploreBE				
#K00TROCKS	Kootenay Rockies-BC's Mountain Playground Fun Fact: The Elizabeth Parker Hut in Yoho National Park was named after Elizabeth Parker, who was one of the founders of the Alpine Club of Canada in 1906! #exploreBC story: http://bit.ly/2emq9q1 Did we miss your favourite #Kootenay cozy cabin? Let us know! #KootRocks %5 Cosy Cabins for a Fall BC Getaway - Explore BC	54	2	6.1%	2,158
	(Post) October 21, 2016 6:30 pm				
#KOOTROCKS	Kootenay Rockies-BC's Mountain Playground Wondering where to explore this fall? " Featuring Mt. Assiniboine, Fisher Peak, Yoho National Park, Kicking Horse Mountain Resort and Fernie's Caves Into BC's Mountains: 10 Places Locals Escaped to This Past Week - http://bit.ly/2d7bQF2 #exploreBC	33	1	6.0%	1,380
	%Into BC's Mountains: 10 Places Locals Escaped to This Week - Explore BC				
	(Post) October 02, 2016 3:30 pm				

Page Impressions

PAGE IMPRESSIONS, BY DAY

sprout social

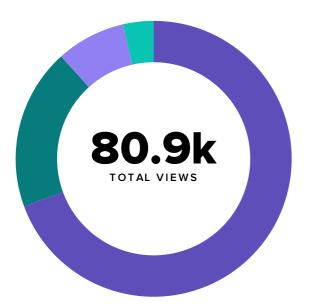


Video Performance

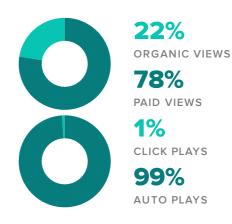
2.9k

VIEW METRICS

VIEWING BREAKDOWN

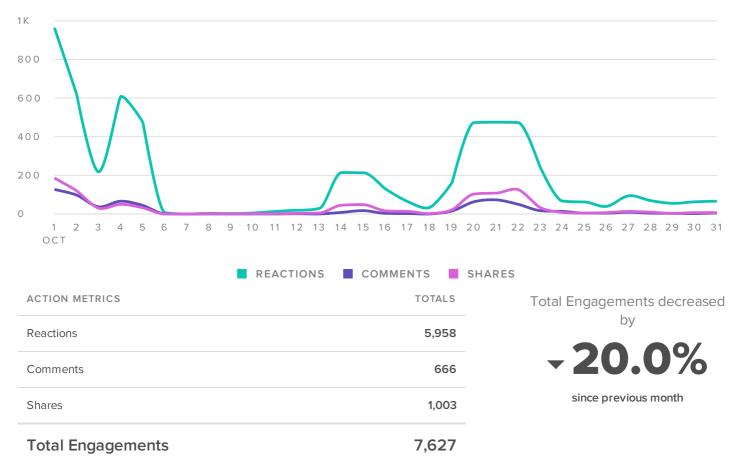


organic full 15.3k organic partial 6.6k paid full 56.2k

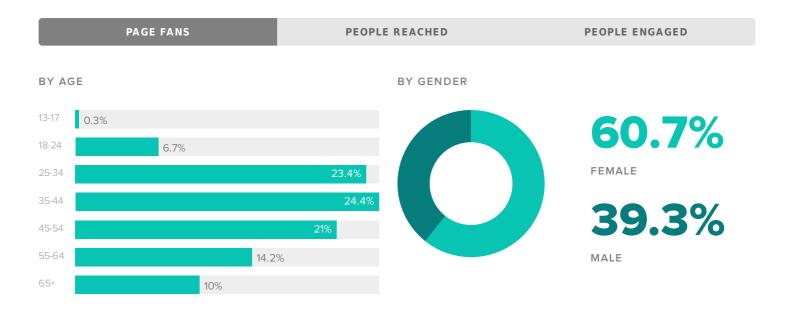


Audience Engagement

AUDIENCE ENGAGEMENT, BY DAY



Demographics



Women between the ages of 35-44 appear to be the leading force among your fans.

TOP COUNTRIES		TOP CITIES			
Manada	9,154	Calgary, AB, Canada	754		
United States	1,336	Cranbrook, BC, Canada	518		
Germany	276	Edmonton, AB, Canada	384		
United Kingdom	193	Nelson, BC, Canada	292		
Kanalia Australia	178	Vancouver, BC, Canada	255		



Facebook Stats by Page

Facebook Page	Total Fans	Fan Increase	Posts Sent	Impressions	Impressions per Post	Engagements	Engagements per Post	Link Clicks
Kootenay Rockies-BC's	12,334	6.52%	38	867,921	22,840	7,627	200.7	1,104